



ChemDraw Institution License

Quick Start Guide for Download Center and Site Gallery

Last Updated: February 15, 2024



Introduction

Use this document to quickly register and activate your ChemDraw/ChemOffice license.

Find your organization's Institution license

To find your organization's institution license:

1. Click the following link (or copy it and paste it into your browser): https://connect.revvitysignals.com/sitesubscription/.

ChemDraw/Cher	nOffice Subscription Gallery
	nay have a ChemDraw/ChemOffice Subscription License, enabling you to have access to the latest version of the market-leading chemic to verify if you are eligible to access and download your copy of ChemDraw. If you cannot find your organization on this page and wou , please get in touch with us by clicking here.
The latest version of ChemDraw is available v	ia the Download Center, which requires the user to register before downloading.
Please use the Quick Start Guide to learn h	ow to quickly register and activate your copy of ChemDraw.
Search for Institution	

- 2. Search for your institution by typing the name in the "Search for Institution" field.
- 3. The first option will be for registering to download the latest version of ChemDraw/ChemOffice.

The example shown here shows the Revvity Signals logo, but your institution's logo will appear in its place.

Revvity Signals Boston, USA

Register to download the latest version of ChemDraw



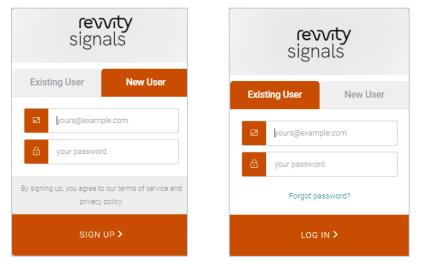


4. **If you are looking to register for ChemDraw**, complete the Welcome to User Registration page and select "**Submit**" at the bottom of the form.

xisting User? Click here to Login	
lew User? et started with the following details:	
First name*	
Last Name*	
Address 1*	
Address 2	
City*	
Zip/Postal Code*	
United States	
State *	
Email Address*	

5. You will be directed to the http://revvitysignals.flexnetoperations.com/ "New User" website where you will need to enter your email address again and provide a new password. (Be sure to record the new password in a safe location for future use).

If you receive an error message, refer to the <u>Click Here for Login Help</u> option at the top of the login page.



Select "New User" to start the process.

If you have previously signed, then use "Existing User"

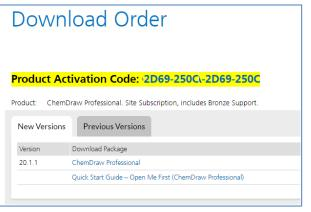
Download Your Software

 Once you have signed up, you will be taken to the "List Entitlements" page. Find the row with your most recent order number (Entitlement ID column), and record the Product Activation code associated with that order.

revvity signals		💿 😰 🗊 😅	0 👳	SR				
Home Activation & Entitlements List Entitlements	List Entitle	ments on by circlong a column heading. Select specific	c entitiements to varv or p	efform actions on	them.		Help	
Devices Devices Create Device Offline Device	1 I May 1 D	2		Activati		ChemDraw/ChemOff	ke Users on cost I	Advanced Searc
Management	Entitlement ID	Product	Quantity_Purchased	Start Date	Expiration	Maintenance	Product_Activation	Downloads
Downloads List Downloads	□ <i></i>	ChemDraw Professional Site Subscription, includes Bronze Support	650	Dec 10, 2018	zan 31, 2025		5018 AVM C 2002 M St.	Download Nov
Search Downloads	0 64595	ChemDraw Professional Site Subscription, includes Brance Support	1300	3an 14, 2022	Jan 31, 2025		C212 2002 2011 2022	Cownload Nov
Recent Files Added Accounts & Users Accounts		ChemDraw Professional, Named User. Regetual V17	2	Dec 19, 2017	PERMANENT	Bronze Support for Chembrase Professional Named Usor Annual V17 Version NA, Expression: Set 19, 2018	1313-000 SA42-000	Deveload Nev
List accounts Search accounts Users List users	D 339.553	Columbus Server Software, Repetual license for five user access	1	Dec 7, 2017	TERLANENT	Columbus Server Software, bronze annual maintenance for file liters. (P) Version FAA, Depretion: Nov. 30, 2018	the based	Countral No
Search users		Columbus Software, perpetual Icense for additional users	3	Feb 11, 2021	PERMANN'	Columbus Software ennual mentenance for additional users Version NA, Expression Dec 8, 2022 Door all +	Nucleared	Dewnicad Nov

If needed, use the "Help" icon to learn more about the contents of the List Entitlements page you are viewing.

 For your current order, select the "Download Now" link in that same row to display the "Download Order" page.
 Find your ChemDraw Activation Code highlighted in yellow. Copy this activation code for your records



3. To download the most recent version, click the "**New Versions**" tab, and select the Download Package link.

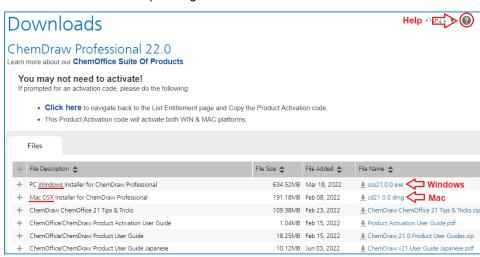
revvity

signals



If you need to download an older version, click the "**Prior Versions**" tab, and select the required version.

4. The "Downloads" page is displayed. Scroll down the page and select the correct download option for your type of Operating System (Windows or Mac). To start the download, select the corresponding file name from the "File Name" column.



Use the "Help" icon to learn more about the contents of the Downloads page you are viewing.

Install and Activate ChemDraw/ChemOffice

For Windows, there are now 3 installers available:

- For Signals activation, the *current user* installers: *ChemDraw* and *ChemDraw Applications*
- For Flexera activation, the joint *all users/current user* installer: *ChemDraw Suite*

The following assumes Flexera activation is required, so will be concerned only with *ChemDraw Suite*. Also, this may be the only installer supplied.

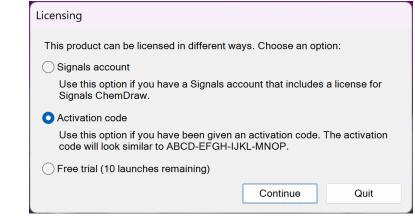
Once you have completed the download of the software to your computer, find the Windows (.exe) or Mac (.dmg) file to run the installer. For Mac (.dmg) simply select the installation file and run it via double click. For Windows, select the installation file and for:

 a current user installation, run it via double click
 for an all users installation, use right-click to "Run as Administrator".

Warning: Do not begin installation before the download is 100% complete.

Note: during installation, if a previous version of ChemDraw/ChemOffice (v17 and up) is detected, the installer may not prompt you for activation. If it does not ask for activation, then you are ready to run ChemDraw.

- 2. If it does ask for activation, use the Activation Code you recorded from the "List Entitlements" page above (*Download Your Software*).
- 3. In the ChemDraw application:
 - a. in the *Licensing* window, select "Activation code" and click "Continue":





b. in the Activation window, enter the required details such as your "Name" and "Email". In the "Activation code" field, enter the 16-digit, four-part code you recorded on the "List Entitlements" page above. Finally, click the "Activate" button:

You must activate	e your software to continue:	
	John Cruith	
~Name:	John Smith	
Organization:		
*Email:	My_Email@site.edu	
*Activation code:	6DA8-6DA8-6DA8 (
	xxxx-xxxx-xxxx	
Activate or detailed or det	eactivate online	
Activate or de	eactivate online eactivate by uploading a file	
	eactivate by uploading a file	
Activate or de	eactivate by uploading a file	
Activate or de	eactivate by uploading a file <u>https://support.revvitysignals.com/</u>	
Activate or de Troubleshooting For help, contact us at	eactivate by uploading a file <u>https://support.revvitysignals.com/</u>	

ChemDraw should then activate and run.

Note: If you are experiencing issues accessing the Revvity Signals website or following these instructions, *contact your site IT administrator for assistance.*

Revision Date: February 12, 2024